CPS Series

Cable Pull Safety Switch

FEATURES

- Direct opening action of NC (normally closed) contacts
- 2CPS: 2NO/2NC, 1NO/3NC or 4NC contact configurations
 1CPS: 1NO/1NC, 2NO/2NC, 1NO/3NC or 4NC contact configurations
- Typical cable span of 76 m (250 ft) in an environment with a temperature change of ±17 °C (±30 °F). Longer spans are possible depending upon temperature change and installation (ref. note on page 6 for more details or Application note Effect of Temperature on Cable Pull Switch Operation)
- Choice of three actuator configurations (2CPS)
- Removable contact block version available (2CPS)
- Large wiring cavity with straightthrough wiring
- 24 Vdc or 120 Vac bright, multicluster LED status indicator light available on 2CPS. Single high intensity LED on 1CPS
- Gold-plated contacts are standard on 2CPS, available on 1CPS
- · Die-cast zinc housing
- Optional hardware packs available

TYPICAL APPLICATIONS

- Long conveyor systems found in warehouses and distribution centers
- Conveyor systems having a high amount of vibration
- Conveyor systems that experience wide temperature swings
- Long conveyor systems where easy through wiring, or highly visible trip status is required
- · Hose down conditions
- Packaging equipment
- · Assembly lines













CPS Series Cable Pull Safety Switches provide a readily accessible emergency stop signal. This is a cost-effective means compared to using multiple emergency stop push-buttons. (Cable Pull Safety Switches are not, however, to be used as a means of personnel safeguarding. They may be used to prevent further injury or damage to equipment when used for emergency stop signaling.)

The CPS Series Cable Pull Safety switch is designed to provide emergency stop protection for exposed conveyor and assembly lines. The internal mechanism latches on both slackened cable (push) and pulled cable. This capability also enhances productivity by eliminating nuisance stops due to variations in temperature, stretch of cable over time, and other application variables.

The 1CPS is intended for use in applications where the cable span is 76 m (250 ft) or shorter. It is an economical solution for shorter runs or zone protection typical to automated systems. The 2CPS series is intended for use in very long cable runs of 152 m (500 ft) or shorter, such as long conveyor lines found in warehouses.

A line in the midpoint of the cable tension window indicates proper cable tension, providing easy set-up. The direct opening switch contacts are held closed when the actuating cable is under proper tension and the reset knob is set to RUN. When the actuating cable is pulled, slackened or broken, a cam positively opens the NC (Normally Closed) switch contacts. The snap action, trip operation causes the switch contacts to change state and mechanically latch almost simultaneously when the cable is pulled, slackened or broken. The NC switch contacts remain open until the CPS is reset by properly tensioning the cable and manually rotating the reset knob.

When the direct opening switch contacts open, the auxiliary contacts also actuate (open contacts close and closed contacts open). The auxiliary contacts are electrically isolated from the direct opening switch contacts. These NO (Normally Open) contacts may be used for monitoring or signaling.

The CPS complies with: Low Voltage Directive 73/23/EEC, as amended by directive 93/68/EEC; Machinery Directive 98/37/EEC only as the directives relate to the components being used in a safety function; IEC/EN 60947-1; IEC/EN 60947-5-1; IEC/EN 60947-5-5.

A WARNING

MISUSE OF DOCUMENTATION

- The information presented in this product sheet (or catalogue) is for reference only. DO NOT USE this document as system installation information.
- Complete installation, operation and maintenance information is provided in the instructions supplied with each product

Failure to comply with these instructions could result in death or serious injury.

1CPS

Cable Pull Safety Switch

Technical Data

Mechanical

1 000 000 operations

life

Degree of IP 67

protection NEMA 1, 4, 12, 13

Temperature range

Operating: -25 °C to +80 °C / -13 °F to +176 °F without condensation

Approvals IEC/EN 60947-1

IEC/EN 60947-5-1 IEC/EN 60947-5-5 AC15 A300 DC13 Q300 UL & CSA BG Applied for

Vibration 10 Hz - 500 Hz, 5 g

Shock 15 g

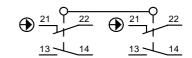
Silver standard Contact material Gold plated optional

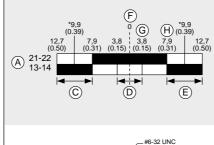
Included None accessories

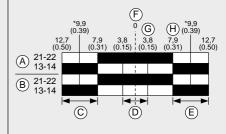
1 NORMALLY CLOSED/ 1 NORMALLY OPEN

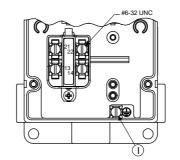


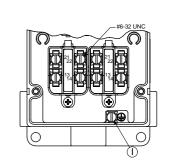
2 NORMALLY CLOSED/ 2 NORMALLY OPEN



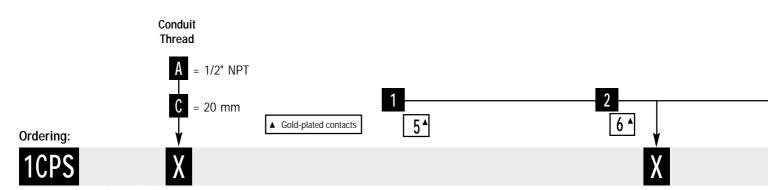




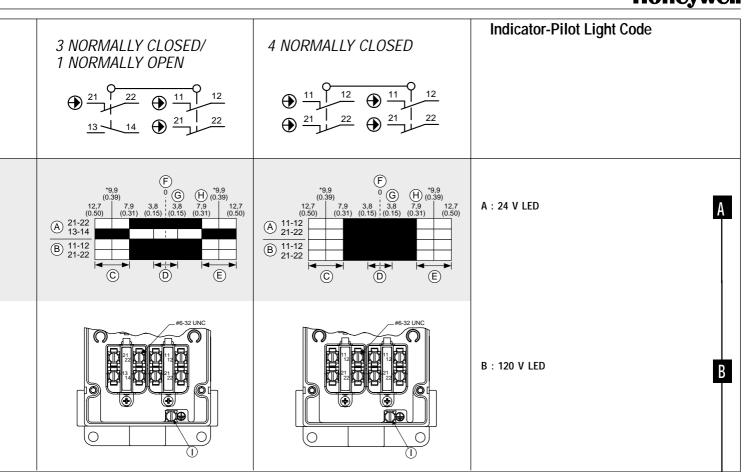





Left switch В Right switch С Slackened cable D Proper cable tension Pulled cable Cable tension = 111 N (25 lb) Cable tension = 133 N (30 lb) Cable tension = 178 N (40 lb) Ground screw Contact closed ☐ Contact open



Example: 1CPSA1A





2CPS

Cable Pull Safety Switch

Technical Data

Mechanical life

1 000 000 operations

Degree of IP 67

protection NEMA 1, 4, 12, 13

Temperature range

Operating: -40 °C to +80 °C / -40 °F to +176 °F without condensation

Approvals IEC/EN 60947-1

> IEC/EN 60947-5-1 IEC/EN 60947-5-5 AC15 A300 DC13 Q300 UL & CSA

BG

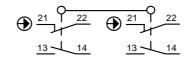
Vibration 10 Hz - 500 Hz, 5 g

Shock 15 g

Gold plate Contact material over silver

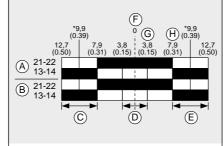
Included accessories Turnbuckle(s)

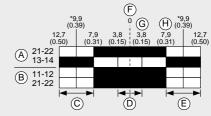




3 NORMALLY CLOSED/ 1 NORMALLY OPEN



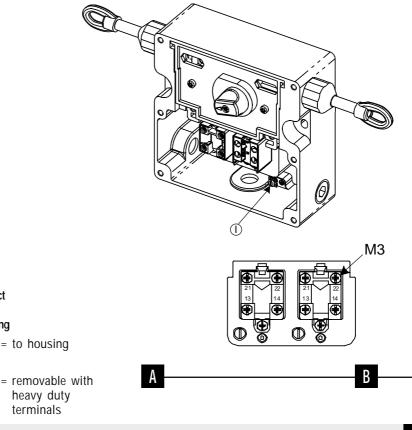




- Left switch Right switch В Slackened cable С D Proper cable tension Pulled cable Ε
- Cable tension = 111 N (25 lb) G Cable tension = 133 N (30 lb) Cable tension = 178 N (40 lb) Н

Ground screw Contact closed Contact open

Contact blocks mounted to housing



Example: 2CPSA1A2B

1/2" NPT =

20 mm =

Conduit

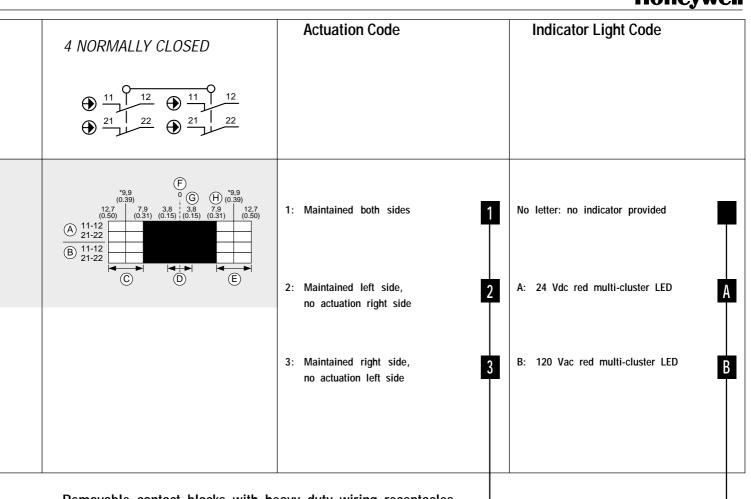
Thread

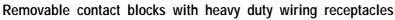
Contact

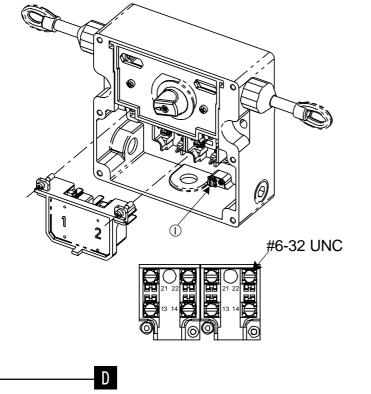
block

mounting

Ordering:







X

Temperature-Span Distance Application Information

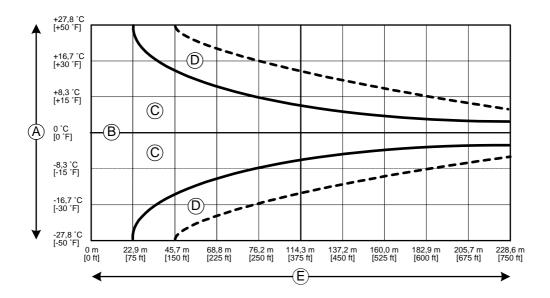
Cable Pull Switches featuring broken cable detection require pre-tensioning in order to enable the RUN condition.

The relative expansion or contraction of the steel actuating cable when the ambient temperature increases or decreases must be taken into account when pre-tensioning a cable pull switch.

The change in cable length with change in temperature can cause significant nuisance shut downs on longer runs.

Install the system when the temperature is at the mid point of the extremes. If a warehouse has a low temperature of 15,6 °C (60 °F) and a high of 32,2 °C (90 °F), set up the system at the midpoint 23,9 °C (75 °F).

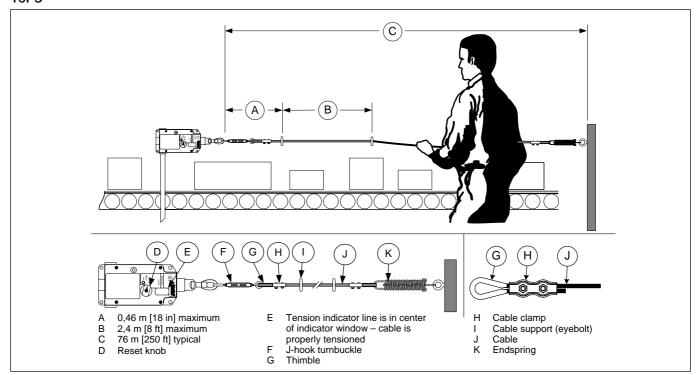
Use an endspring or another CPS at the opposite end of the cable span to double the temperature tolerance and to meet the requirements of EN 418.



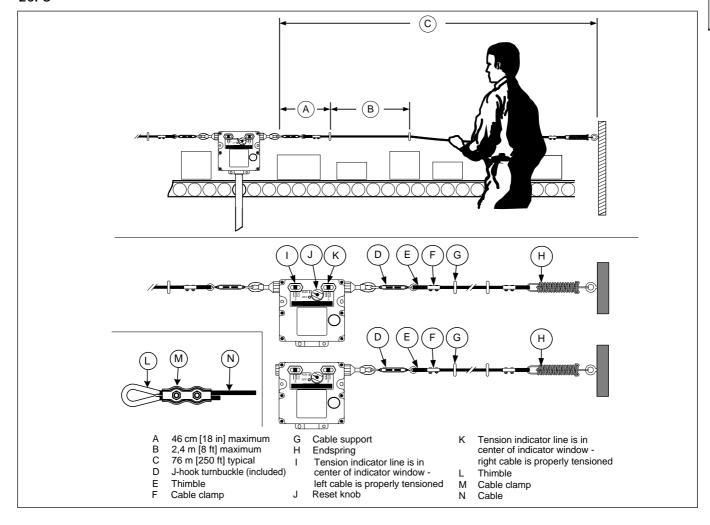
- A = Total temperature variation
- B = Setup point Ideally at middle of temperature extremes
- C = Cable Pull Switch usable temperature span without endspring or second CPS
- D = Cable Pull Switch usable temperature span with endspring or second CPS
- E = Cable span distance

Application information

1CPS



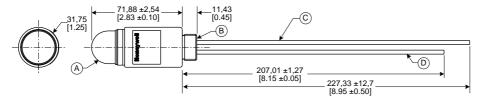
2CPS



Hardware packets (available separately)

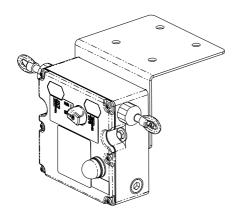
Listing	Accessory
CLSZC1	Cable - 7,6 m (25 ft) length
CLSZC2	Cable - 15,2 m (50 ft) length
CLSZC3	Cable - 30,5 m (100 ft) length
CLSZC4	Cable - 45,7 m (150 ft) length
CLSZC5	Cable - 61 m (200 ft) length
CLSZC7	Cable - 76,2 m (250 ft) length
CLSZTC	(2) Thimbles (2) Low-profile Duplex Cable Clamps
CPSZ1S	(1) Draw-bar Endspring
CPSZK1	 (1) J-hook Turnbuckle with Lock Nuts (2) Thimbles (2) Low-profile Duplex Cable Clamps (16) Sets of Cable Supports ((16) 1/4-20 Eye Bolts, (32) 1/4-20 Nuts, (32) Flat Washers, (16) Lock Washers)
CPSLED24	Multicluster LED Accessory - 24 Vdc (conduit mount)
CPSLED120	Multicluster LED Accessory - 120 Vdc (conduit mount)
CPS-BRACKET	Mounting bracket (to be used with 1CPS or 2CPS)
CPSZTB	J-hook turnbuckle with lock nuts (included with 2CPS)

CPSLED



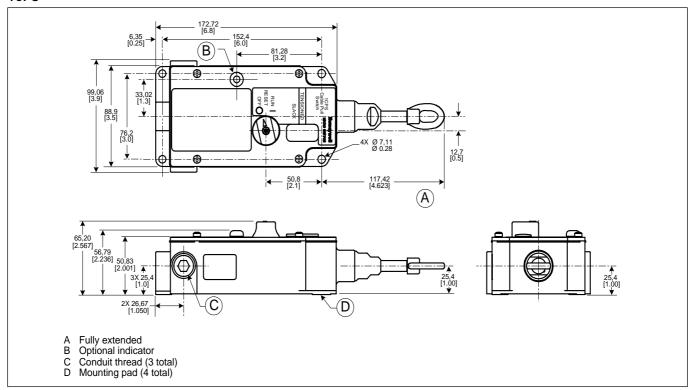
- A Multi-LED red pilot light
- B 1/2-14 NPom Thread
- C 18 AWG red PVC insulation
- D 18 AWG black PVC insulation

CPS-BRACKET

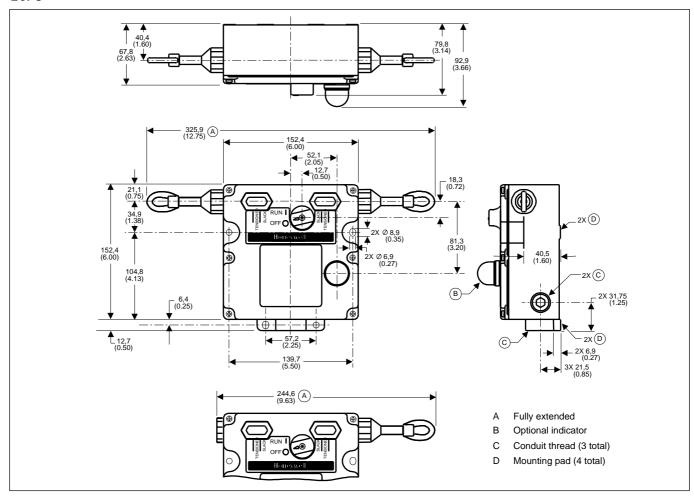


Mounting dimensions (mm/in)

1CPS



2CPS



Warranty and remedy

Honeywell warrants goods of its manufacture as being free of defective materials and faulty workmanship. Contact your local sales office for warranty information. If warranted goods are returned to Honeywell during the period of coverage, Honeywell will repair or replace without charge those items it finds defective. The foregoing is Buyer's sole remedy and is in lieu of all other warranties, expressed or implied, including those of merchantability and fitness for a particular purpose.

While we provide application assistance, personally, through our literature and the Honeywell web site, it is up to the customer to determine the suitability of the product in the application.

Specifications may change at any time without notice. The information we supply is believed to be accurate and reliable as of this printing. However, we assume no responsibility for its use.

Sales and Service

Honeywell serves its customers through a worldwide network of sales offices and distributors. For application assistance, current specifications, pricing or name of the nearest Authorised Distributor, contact a nearby

INTERNET: www.honeywell.com/sensing

E-mail: info.sc@honeywell.com

ASIA PACIFIC

Control Products Asia Pacific Headquarters

Phone: +(65) 6355-2828 FAX: +(65) 6445-3033

Australia

Honeywell Limited Phone: +(61) 2-9370-4500 FAX: +(61) 2-9370-4525 Toll Free 1300-36-39-36 Toll Free Fax 1300-36-04-70

China - PRC - Beijing Honeywell (Tianjin) Ltd. Phone: +(86-10) 8458-3280 FAX: +(86-10) 8458-3102

China - PRC - Shanghai Honeywell China Inc. Phone: +(86-21) 6237-0237 FAX: +(86-21) 6237-1237

China - Hong Kong SAR Honeywell Ltd. Phone: +(852) 2953-6412 FAX: +(852) 2953-6767

India

Tata Honeywell Ltd Phone: +(91) 20 687 0445/ FAX: +(91) 20 681 2243/ 687 5992

Indonesia

Honeywell Indonesia Pte Ltd Phone: +(62-21) 535-8833 FAX: +(62-21) 5367 1008

Japan

Honeywell Inc Phone: +(81) 3 5440 1425 FAX: +(81) 3 5440 1368

South Korea

Honeywell Korea Co. Ltd Phone: +(822) 799-6167 FAX: +(822) 792-9013

Malaysia

Honeywell Engineering Sdn Bdh Phone: +(60-3) 7958-4988 FAX: +(60-3) 7958-8922

New Zealand Honeywell Limited

Phone: +(64-9) 623-5050 FAX: +(64-9) 623-5060 Toll Free (0800) 202-088

Philippines

Honeywell Systems (Philippines) Inc. Phone: +(63-2) 636-1661/1662 FAX: +(63-2) 638-4013

Singapore

Honeywell South East Asia Phone: +(65) 6355-2828 FAX: +(65) 6445-3033

Taiwan R.O.C.

Honeywell Taiwan Ltd. Phone: +(886-2) 2245-1000 FAX: +(886-2) 2245 3242

Thailand

Honeywell Systems Ltd. Phone: +(662) 693 3099 FAX: +(662) 693 3085

NORTH AMERICA

Honeywell LTD Phone: 1-800-737-3360 FAX: 1-800-565-4130

Control Products, International Headquarters Phone:1-800-537-6945 1-815-235-6847 FAX: 1-815-235-6545 E-mail: info.sc@honeywell.com

Austria

Honeywell Austria GmbH Phone: +(43) 1 727 80 366/246 FAX: +(43) 1 727 80 337

Belaium

Honeywell SA/NV Phone: +(32) 2 728 2522 FAX: +(32) 2 728 2502

Bulgaria

Honeywell EOOD Phone: +(359) 2 79 40 27 FAX: +(359) 2 79 40 90

Czech Republic Honeywell spol. s.r.o.

Phone:+(420) 2 6112 3469/ 3424 FAX: +(420) 2 6112 3461

Denmark Honeywell A/S Phone: +(45) 39 55 55 55 FAX: +(45) 39 55 55 58

Finland

Honeywell OY Phone: +(358) 9 3480101 FAX: +(358) 9 34801375

France

Honeywell SA Phone: +(33) 1 60 19 80 40 FAX: +(33) 1 60 19 81 73

Germany

Honeywell AG Phone: +(49) 69 8064 444 FAX: +(49) 69 8064 442

Hungary

Honeywell Kft. Phone: +(36 1) 451 4300 FAX: +(36 1) 451 4343

Italy

Honeywell S.p.A. Phone: +(39) 02 92146 450/ FAX: +(39) 02 92146 490

The Netherlands

Honevwell B.V. Phone: +(31) 20 565 69 11 FAX: +(31) 20 565 66 00

Norway

Honeywell A/S Phone: +(47) 66 76 20 00 FAX: +(47) 66 76 20 90

Poland

Honeywell Sp. zo.o Phone: +(48) 22 606 0900 FAX: +(48) 22 606 0901

Portugal

Honeywell Portugal Lda Phone: +(351 21) 424 50 00 FAX: +(351 21) 424 50 99

Romania

Honeywell Bucharest Phone: +(40) 1 2110076 FAX: +(40) 1 2103375

Commonwealth of Independent States (CIS)

ZAO Honevwell Phone: +(7 095) 796 98 36 FAX: +(7 095) 796 98 93

Slovak Republic

Honeywell s.r.o. Phone: +(421 7) 58247403/400 FAX: +(421 7) 58247 415

South Africa (Republic of) Honeywell Southern Africa

Honeywell S.A. Pty. Ltd Phone: +(27) 11 695 8000 FAX +(27) 11 805 1504

Spain

Honeywell S.A. Phone: +(34) 91 313 6100 FAX: +(34) 91 313 6129

Sweden

Honeywell AB Phone: +(46) 8 775 55 00 FAX: +(46) 8 775 56 00

Switzerland

Honeywell AG Phone: +(41) 1 855 24 40 FAX: +(41) 1 855 24 45

Turkey

Honeywell Turkey A.S. Phone: +(90) 216 575 6620 FAX: +(90) 216 575 6637

United Kingdom

Honeywell Control Systems Ltd Phone: +(44) 1698 481 481 FAX: +(44) 1698 481 276

Mediterranean & African Distributors Honeywell SpA

Phone: +(39) 2 921 46 232 FAX: +(39) 2 921 46 233

Middle East Headquarters Honeywell Middle East Ltd.

Phone: +(9712) 443 2119 FAX +(9712) 443 2536

LATIN AMERICA

Argentina

Honeywell S.A.I.C. Phone: +(54-11) 4383-3637 FAX: +(54-11) 4325-6470

Honeywell do Brasil & Cia Phone: +(55-11) 7266 1900 FAX: +(55-11) 7266 1905

Honeywell Chile, S.A. Phone: +(56-2) 233-0688 FAX: +(56-2) 231-6679

Columbia

Honeywell Columbia, S.A. Phone: +(57-1) 623-3239/3051 FAX: +(57-1) 623-3395

Ecuador

Honeywell S.A. Phone: +(593-2) 981-560/1 FAX: +(593-2) 981-562

Mexico

Honeywell S.A. de C.V. Phone: +(52) 55 5259-1966 FAX: +(52) 55 5570-2985

Peru

Honeywell Peru Phone: +(511) 445-2136-1891 FAX: +(511) 348-3552

Puerto Rico

Honeywell Inc. Phone: +(809) 792-7075 FAX: +(809) 792-0053

Trinidad

Honeywell Inc. Phone: +(868) 624-3964 FAX: +(868) 624-3969

Venezuela

Honeywell CA Phone: +(58-2) 238-0211 FAX: +(58-2) 238-3391

This publication does not constitute a contract between Honeywell and its customers. The contents may be changed at any time without notice. It is the customer's responsibility to ensure safe installation and operation of the products. Detailed mounting drawings of all products illustrated are available on request. © 2003 Honeywell International Inc. All rights reserved.

Honeywell

Honeywell

21 Chemin du Vieux Chêne 38240 Meylan Cedex France

Honeywell

Newhouse Industrial Estate Motherwell ML1 5SB Lanarkshire, Scotland, U.K.

Honeywell

11 West Spring Street Freeport, Illinois 61032